

CIVIC ENGAGEMENT

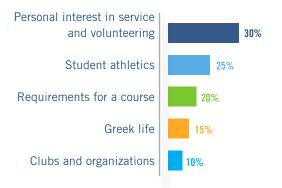
During the 2018–19 academic year, students completed 22,350 service hours at more than 65 different locations locally, across the country, and around the globe.

Alternative Break Service Trips

Trinidad and Tobago Houston, Texas Monroe, North Carolina Service Staycation (including locations in Bethlehem, New York City, Philadelphia, and Washington, DC)

Who Serves?

About 63% of Moravian College students participated in some form of civic engagement in 2018–19.





3rd Annual Heritage Day

48 Sites **1,281** People **2,562** Hours

Diversity of Service Sites



- 14 Children and youth
- 12 Education
- 7 Animals
- **7** Food insecurity
- **6** Health
- **5** Environmental stewardship
- **5** Homelessness
- **4** Other
- **3** Affordable housing
- 3 Disaster preparedness



Gamma Sigma Sigma Service Fraternity

Students come together in the spirit of service and to develop lifelong friendships and connections. Over two semesters, 42 students served more than 2,265 hours.



America Reads Placements

Sixty-eight students served between 4 and 10 hours per week.

- Bethlehem Area Public Library
- Lincoln Elementary School
- Northeast Middle School
- William Penn Elementary School

The 1742 Experience

Our preorientation service program engaged 34 first-year students in more than 1,250 hours of service for one week in the Lehigh Valley.

Civic Engagement Fellowships

Each fellow serves at least 200 hours at one partnership location during the academic year. Together they served more than 1,800 hours in 2018–19.

- Bethlehem Area Public Library
- Boys & Girls Club of Bethlehem
- Marvine Elementary School
- Newman Civic Fellowship
- North Penn Legal Aid
- Volunteer Center of the Lehigh Valley
- William Penn Elementary School (2)



POSTGRADUATION ACTIVITY

Annual outreach activities have yielded information on 425 of 518 graduates of the class of 2019—82.04% of the class. Numbers and percentages below are based on those 425 graduates.

335 Employed full-time (includes service, military, and freelance)

67 Pursuing postgraduate studies

16 Employed part-time

7 Still seeking employment

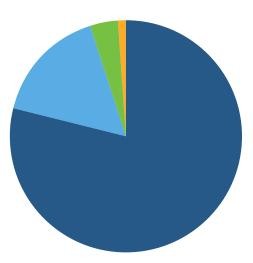
O Not seeking employment

Employed full-time: 79%

Pursuing postgraduate studies: 16%

Employed part-time: 4%

Still seeking employment: 1%



Postgraduate Study

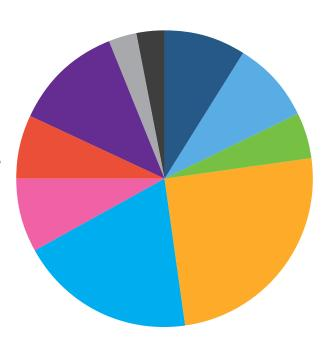
Of the 67 graduates pursuing additional education, here are their pursuits:

- 17 Health professions
- 13 Humanities and social sciences
- 8 Natural sciences
- **6** Business
- 6 Education

- **5** Law school
- **5** Medical school
- **3** Engineering and mathematics
- 2 Other
- 2 Visual and performing arts



- Humanities and social sciences: 19%
- Natural sciences: 12%
- Business: 9%
- Education: 9%
- Law school: 8%
- Medical school: 8%
- Engineering and mathematics: 4%
- Other: 3%
- Visual and performing arts: 3%



Graduate Schools Attending

(partial listing)

Arcadia University Caldwell University Centenary University Chestnut Hill College Columbia University Mailman School of Public Health Drexel University Drexel University Thomas R. Kline School of Law East Stroudsburg University of Pennsylvania **Emory University** Fairleigh Dickinson University Geisinger Commonwealth School of Medicine High Point University Kean University Kutztown University of Pennsylvania Lehigh University Monmouth University Montclair State University Moravian College New England Conservatory Pace University Philadelphia College of Osteopathic Medicine Ramapo College of New Jersey Rowan University Saint Joseph's University

Saint Peter's University

Salus University

Shippensburg University of Pennsylvania Syracuse University Temple University Temple University: Lewis Katz School of Medicine Texas A&M University The Catholic University of America Tufts University School of **Dental Medicine** University of Colorado Denver University of Delaware University of Michigan University of Minnesota University of Pennsylvania Villanova University Charles Widger School of Law West Virginia University Widener University Widener University Delaware Law School William & Mary

Selected Employers

(top employers in bold)

St. Luke's University Health Network (40) Lehigh Valley Health Network (9) ADP, LLC. (9)

Atlantic Health System (3)

Baker Tilly Virchow Krause, LLP (3) Enterprise Holdings, Inc. (3)

Hackensack Meridian Health (3)

Abington Neurological Associates Aerotek, an Allegis Group company Air Products and Chemicals, Inc.

AmeriCorps Anixter Inc.

Aramex

Bandwave Systems LLC Bank of America Corporation

B. Braun Medical Inc.

Behavioral Health Associates Belsono Management Group

Bethlehem Area School District

Big Brothers Big Sisters Independence Billtrust

Bradbury-Sullivan LGBT Community Center

Bright Horizons Family Solutions CACI International Inc.

CAI

Campbell, Rappold & Yurasits LLP Capital Health

Cargas, Inc.

Centaur Fund Services Limited ChanceLight Behavioral Health, Therapy & Education Citro Digital City of Allentown City of Baltimore CohnReznick LLP Community Services for Children **CSCS** Comprehensive Sports Care Specialists, Inc. Continuous Networks, LLC Delaware Valley School District Deloitte Department of the Navy Civilian **Human Resources DKG Group DLP Realty** Dobility, Inc. Drucker & Scaccetti Dun & Bradstreet, Inc. Dynalene, Inc. **Element Six Creative Group Essent Corporation** Evercore Factory LLC FDM Group Flemington-Raritan School District Fujirebio Fulbright U.S. Student Program Geisinger Health Geopath Greater Lehigh Valley Chamber of Commerce **Greenbrier County Schools Hewlett Packard Enterprise** Development LP Holcomb Behavioral Health Systems

Hunterdon County Economic Development Innovative Sales Tax Solutions iPipeline, Inc. J.G. Wentworth John Barry Elementary School Juvenile Justice Center, Northampton County Court of Common Pleas Lafayette College Lehigh Valley Zoo LendingTree, LLC Main Line Rehabilitation Associates MassMutual Greater Philadelphia McAdam Financial Medallion Care Behavioral Health Medical University of South Carolina Merakey Merrill, a Bank of America company Molinari Oswald Monarch Staffing Muhlenberg School District New Jersey Department of **Environmental Protection** NewYork-Presbyterian Hospital Northwell Health Olympus Corporation of the Americas Paramount Consulting Group Penn State Health Pennsylvania MENTOR

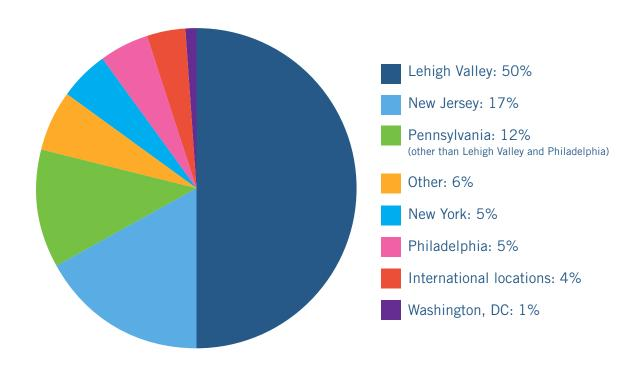
Pfizer Inc.

PharmaSource. Inc. Quadrant Private Wealth Quantus, Inc. Quest Diagnostics Incorporated **RELI Group** Rodale Institute **Rutgers University** Samba Financial Group Shift4 Payments, LLC SHI International Corp Sire Advertising Spectrum360 State College Area School District Step 5 Creative St. Joseph's Health Teach For America, Inc. The Bank of New York Mellon Corporation The Guardian Life Insurance Company of America The Neffs National Bank The PNC Financial Services Group The University of Vermont Medical Center **TMD** Uline United Nations University Institute in Macau United States Senate WebFX Wind Creek Bethlehem

Breakdown by School / Department

	Working	Graduate School	Military Service	Volunteer/ Service	Not Seeking	Still Seeking
School of Arts, Humanities	and Social S	ciences				
Art	100.0%	0.0%	0.0%	0.0%	0.0%	0.0%
Early Childhood Special Education	100.0%	0.0%	0.0%	0.0%	0.0%	0.0%
Economics and Business	94.7%	4.4%	0.9%	0.0%	0.0%	0.0%
English	76.2%	14.3%	0.0%	0.0%	0.0%	9.5%
Global Religions	0.0%	0.0%	0.0%	0.0%	0.0%	0.0%
Modern Languages and Literatures	100.0%	0.0%	0.0%	0.0%	0.0%	0.0%
Music	90.0%	10.0%	0.0%	0.0%	0.0%	0.0%
Philosophy	100.0%	0.0%	0.0%	0.0%	0.0%	0.0%
Political Science	70.0%	20.0%	0.0%	0.0%	0.0%	10.0%
Psychology	54.5%	45.5%	0.0%	0.0%	0.0%	0.0%
Sociology	82.4%	11.8%	0.0%	2.9%	0.0%	2.9%
School of Natural and Healt	h Sciences					
Biochemistry	57.1%	42.9%	0.0%	0.0%	0.0%	0.0%
Biology	71.4%	28.6%	0.0%	0.0%	0.0%	0.0%
Chemistry	50.0%	50.0%	0.0%	0.0%	0.0%	0.0%
Environmental Studies and Sciences	88.9%	11.1%	0.0%	0.0%	0.0%	0.0%
Mathematics and Computer Science	85.7%	9.5%	0.0%	0.0%	0.0%	4.8%
Neuroscience	40.0%	60.0%	0.0%	0.0%	0.0%	0.0%
Nursing and Public Health	94.2%	5.8%	0.0%	0.0%	0.0%	0.0%
Physics and Earth Science	50.0%	50.0%	0.0%	0.0%	0.0%	0.0%
Rehabilitation Sciences	46.9%	50.0%	0.0%	0.0%	0.0%	3.1%
Interdisciplinary						
Interdisciplinary	100.0%	0.0%	0.0%	0.0%	0.0%	0.0%

Geographic Distribution of Employment and Postgraduate Studies













@mccareercivic

Join our LinkedIn group: Moravian College Center for Career and Civic Engagement